Table 1: Santa Fe County, NM Community Development Goal Rankings

Goal	Weight	Rank
Economic Quality	39.90%	1
Environmental Quality	35.80%	2
Social Quality	24.30%	3

## **Table 2: Community Development Indicator Rankings**

Indicator	Weight	Rank
G1.I1 - Every new job generates additional jobs in the community	8.46%	4
G1.I2 - New businesses return profits to the community	7.02%	8
G1.I3 - New businesses hire locally	10.05%	1
G1.I4 - New businesses buy locally	7.46%	7
G1.I5 - New businesses increase the average local wage	6.86%	9
G2.I1 - New businesses do not pollute the water	9.95%	2
G2.I2 - New businesses do not release toxic chemicals in the air	9.31%	3
G2.I3 - New businesses are in compliance with hazardous waste management	7.84%	6
G2.I4 - New businesses do not emit greenhouse gas	5.62%	10
G2.I5 - New businesses do not develop undeveloped land	3.08%	15
G3.I1 - New businesses increase the local tax base	4.88%	11
G3.I2 - New jobs are full-time	4.42%	12
G3.I3 - New jobs offer benefits (health and/or retirement)	7.85%	5
G3.I4 - New jobs provide training programs	3.72%	13
G3.I5 - New businesses support community activities	3.45%	14

Number of check sticks	25
Number of observations	25

Table 1 and Table 2 1 of 27

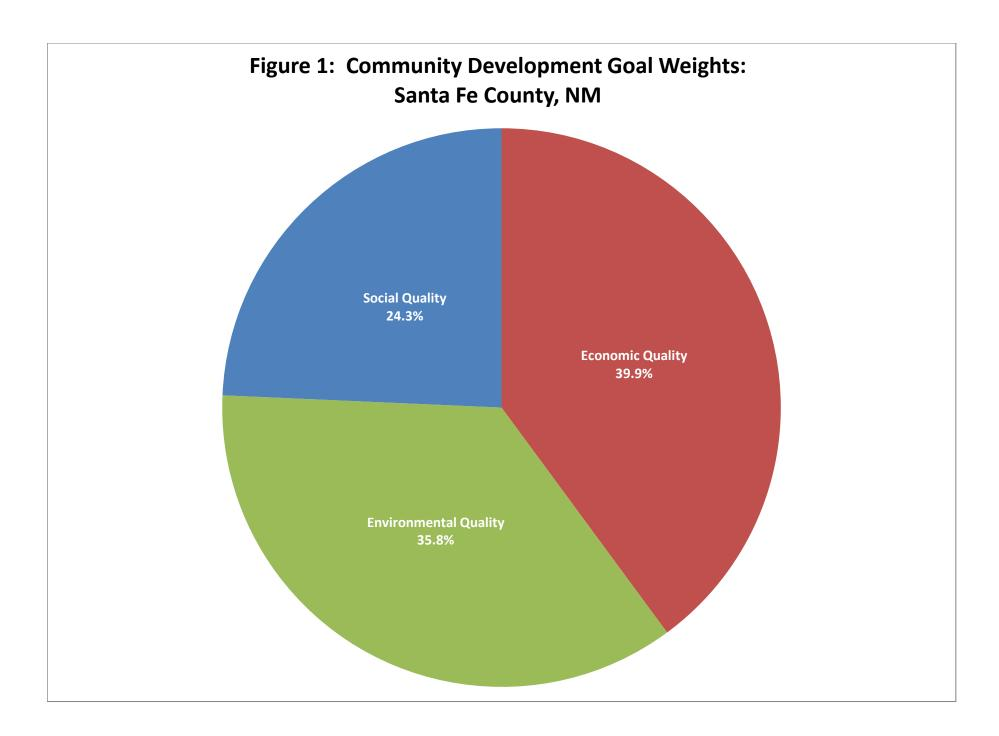


Figure 1 2 of 27

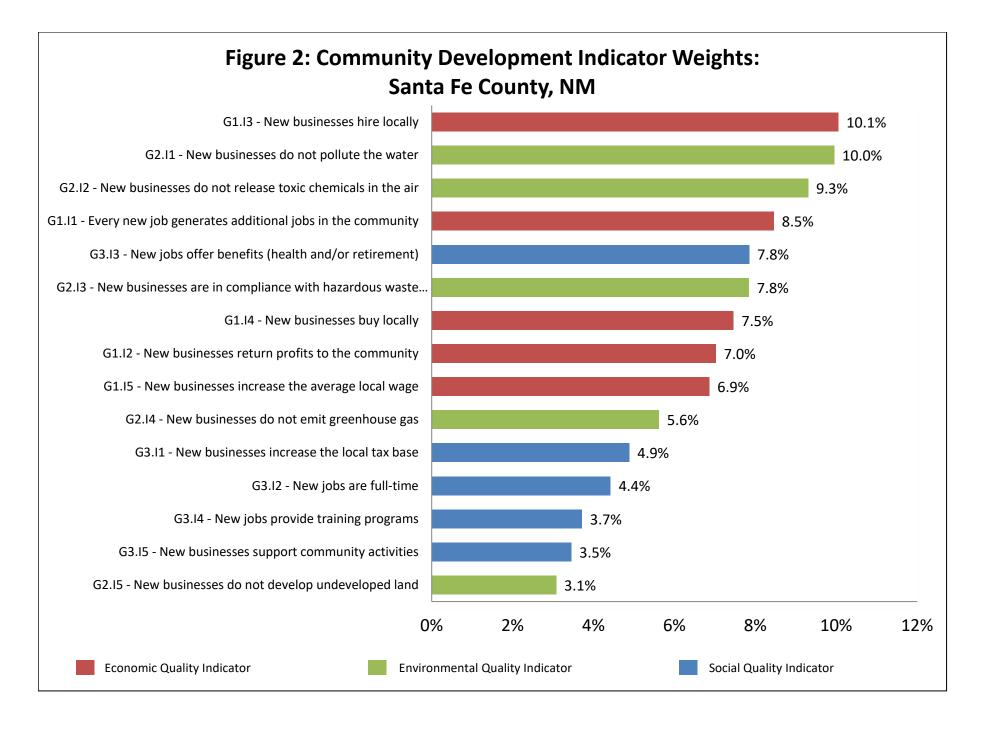


Figure 2 3 of 27

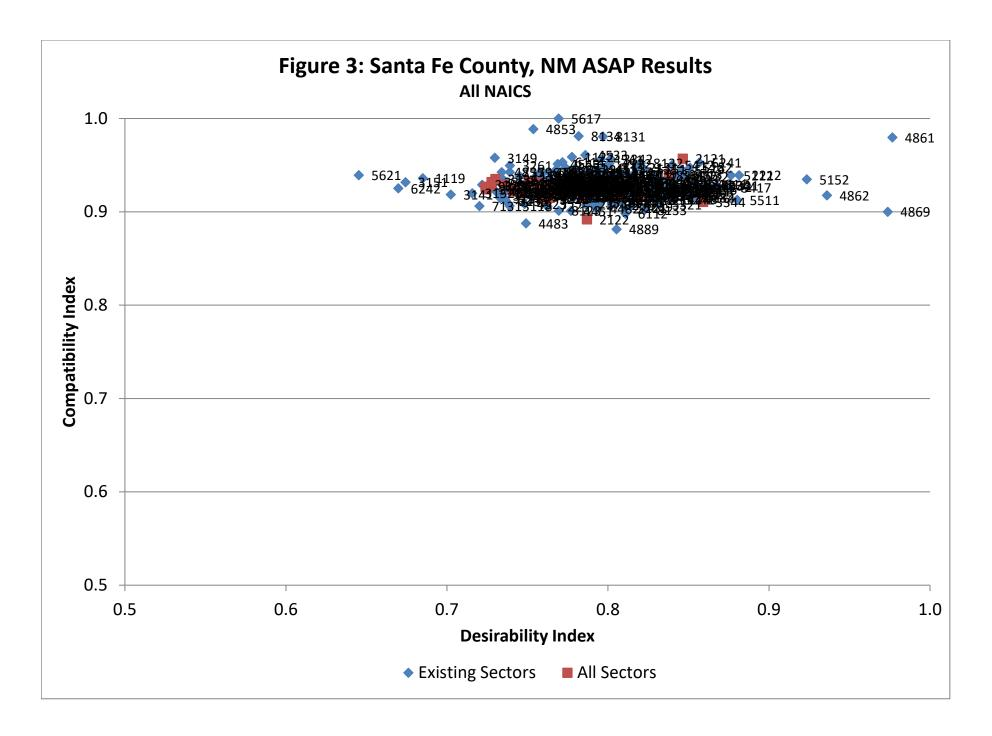
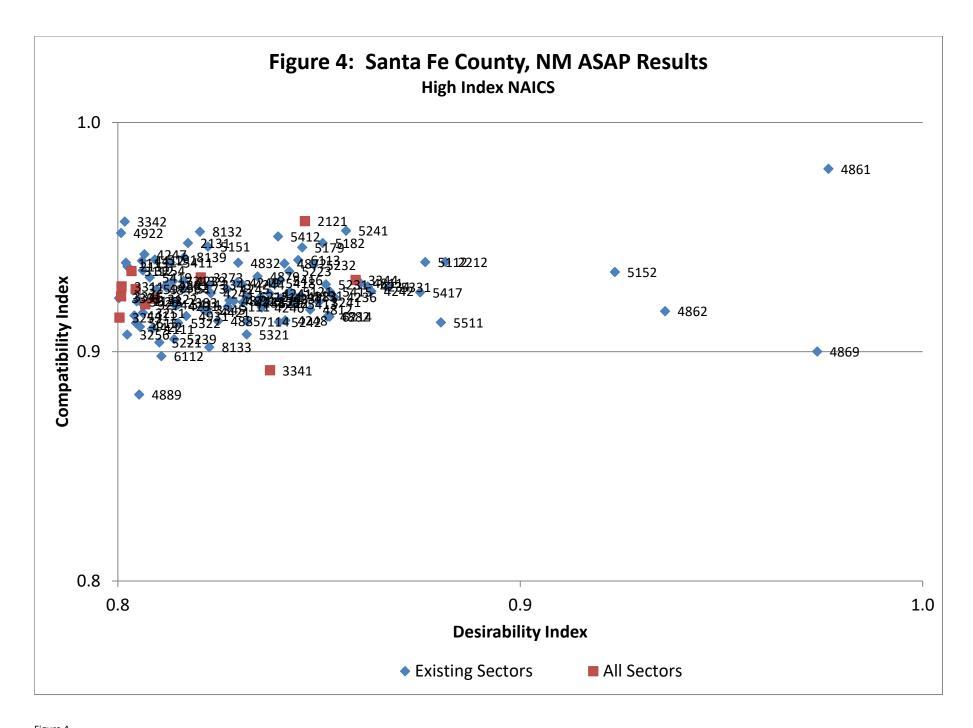


Figure 3 4 of 27



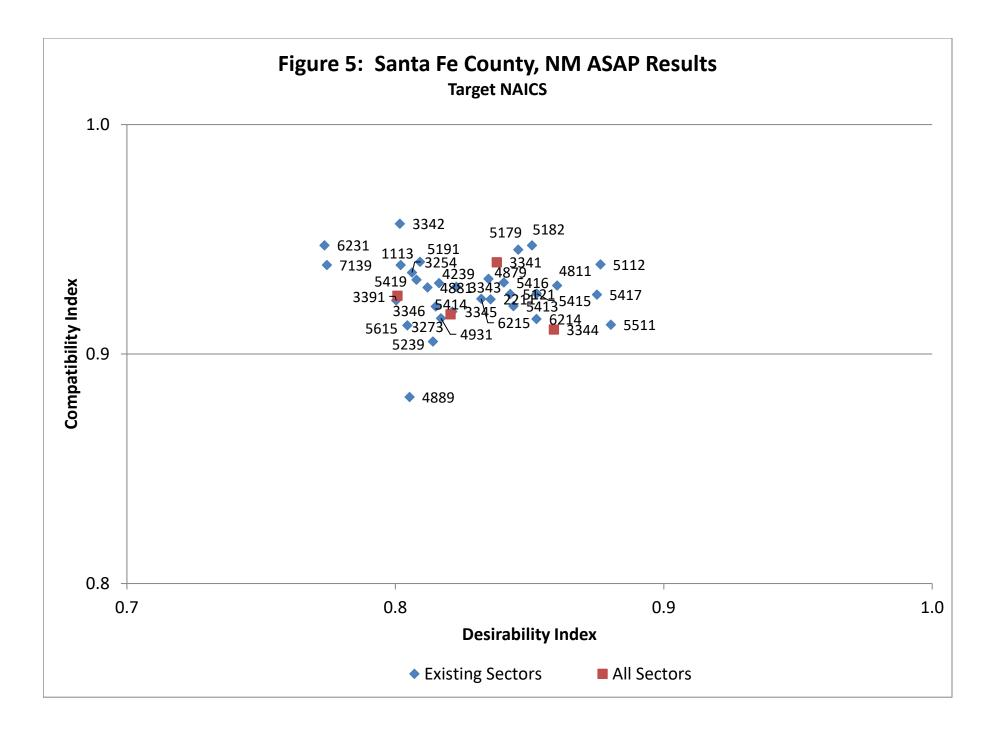


Figure 3 6 of 27

Table 3: Industries with High Desirability and Compatibility Index Scores (Index > .80)

NAICS4	Description	Existing	DI	CI
	· · · · · · · · · · · · · · · · · · ·			
4861	Pipeline Transportation of Crude Oil	X	0.9766	0.9798
4869	Other Pipeline Transportation	X	0.9738	0.9001
4862	Pipeline Transportation of Natural Gas	Х	0.9360	0.9177
5152	Cable and Other Subscription Programming	X	0.9235	0.9348
2212	Natural Gas Distribution	Х	0.8814	0.9392
5511	Management of Companies and Enterprises	X	0.8803	0.9128
5112	Software Publishers	X	0.8764	0.9391
5417	Scientific Research and Development Services	X	0.8751	0.9259
5331	Lessors of Nonfinancial Intangible Assets (except Copyrighted Works)	X	0.8673	0.9283
4242	Drugs and Druggists' Sundries Merchant Wholesalers	X	0.8630	0.9264
4234	Professional and Commercial Equipment and Supplies Merchant Wholesalers	X	0.8621	0.9285
4811	Scheduled Air Transportation	X	0.8603	0.9299
3344	Semiconductor and Other Electronic Component Manufacturing		0.8591	0.9107
5241	Insurance Carriers	X	0.8567	0.9528
4236	Household Appliances and Electrical and Electronic Goods Merchant Wholesalers	X	0.8538	0.9238
5415	Computer Systems Design and Related Services	X	0.8527	0.9263
6214	Outpatient Care Centers	X	0.8526	0.9153
4882	Support Activities for Rail Transportation	X	0.8521	0.9154
5231	Securities and Commodity Contracts Intermediation and Brokerage	X	0.8517	0.9294
5182	Data Processing, Hosting, and Related Services	X	0.8509	0.9474
3241	Petroleum and Coal Products Manufacturing	X	0.8499	0.9217
5232	Securities and Commodity Exchanges	X	0.8487	0.9379
4812	Nonscheduled Air Transportation	X	0.8478	0.9184
2121	Coal Mining		0.8465	0.9570
5179	Other Telecommunications	X	0.8458	0.9455
1131	Timber Tract Operations	X	0.8455	0.9245
6113	Colleges, Universities, and Professional Schools	X	0.8448	0.9400
5413	Architectural, Engineering, and Related Services	X	0.8440	0.9209
4883	Support Activities for Water Transportation	X	0.8439	0.9241
5121	Motion Picture and Video Industries	X	0.8428	0.9262
5223	Activities Related to Credit Intermediation	X	0.8426	0.9351
4248	Beer, Wine, and Distilled Alcoholic Beverage Merchant Wholesalers	Χ	0.8416	0.9137
4872	Scenic and Sightseeing Transportation, Water	X	0.8414	0.9385
4237	Hardware, and Plumbing and Heating Equipment and Supplies Merchant Wholesalers	Х	0.8404	0.9232
5416	Management, Scientific, and Technical Consulting Services	Χ	0.8404	0.9312
5242	Agencies, Brokerages, and Other Insurance Related Activities	Х	0.8400	0.9130
5412	Accounting, Tax Preparation, Bookkeeping, and Payroll Services	Χ	0.8398	0.9503
5418	Advertising, Public Relations, and Related Services	Х	0.8386	0.9299
3341	Computer and Peripheral Equipment Manufacturing		0.8378	0.9400
4241	Paper and Paper Product Merchant Wholesalers	X	0.8377	0.9254
5222	Nondepository Credit Intermediation	Χ	0.8369	0.9212
4238	Machinery, Equipment, and Supplies Merchant Wholesalers	Х	0.8366	0.9213
4246	Chemical and Allied Products Merchant Wholesalers	X	0.8358	0.9193
2211	Electric Power Generation, Transmission and Distribution	X	0.8355	0.9239
4235	Metal and Mineral (except Petroleum) Merchant Wholesalers	X	0.8348	0.9219
4879	Scenic and Sightseeing Transportation, Other	X	0.8347	0.9328
7114	Agents and Managers for Artists, Athletes, Entertainers, and Other Public Figures	X	0.8321	0.9133
	Automotive Equipment Rental and Leasing	X	0.8320	0.9076
うろノリ		/\	5.5520	3.5070
5321 6215	Medical and Diagnostic Laboratories	Χ	0.8320	0.9241

Table 3 7 of 27

Table 3: Industries with High Desirability and Compatibility Index Scores (Index > .80)

NAICSA	Description	Eviatina	Di I	CI
NAICS4	Description	Existing	DI	CI
4244	Grocery and Related Product Merchant Wholesalers	X	0.8309	0.9294
4832	Inland Water Transportation	Х	0.8299	0.9388
4249	Miscellaneous Nondurable Goods Merchant Wholesalers	X	0.8296	0.9302
4821	Rail Transportation	X	0.8288	0.9221
4871	Scenic and Sightseeing Transportation, Land	X	0.8277	0.9224
5111	Newspaper, Periodical, Book, and Directory Publishers	X	0.8273	0.9197
4245	Farm Product Raw Material Merchant Wholesalers	X	0.8272	0.9273
4885	Freight Transportation Arrangement	X	0.8249	0.9134
4243	Apparel, Piece Goods, and Notions Merchant Wholesalers	X	0.8231	0.9255
3343	Audio and Video Equipment Manufacturing	X	0.8227	0.9293
8133	Social Advocacy Organizations	X	0.8227	0.9020
5151	Radio and Television Broadcasting	X	0.8224	0.9459
4421	Furniture Stores	X	0.8223	0.9173
3345	Navigational, Measuring, Electromedical, and Control Instruments Manufacturing	X	0.8212	0.9185
3273	Cement and Concrete Product Manufacturing		0.8206	0.9173
8132	Grantmaking and Giving Services	Х	0.8204	0.9524
2131	Support Activities for Mining	Х	0.8174	0.9474
4931	Warehousing and Storage	Х	0.8170	0.9156
8139	Business, Professional, Labor, Political, and Similar Organizations	Χ	0.8165	0.9412
5173	Wired and Wireless Telecommunications Carriers	Х	0.8164	0.9276
4239	Miscellaneous Durable Goods Merchant Wholesalers	X	0.8163	0.9309
5322	Consumer Goods Rental	Х	0.8150	0.9126
5414	Specialized Design Services	X	0.8150	0.9207
4231	Motor Vehicle and Motor Vehicle Parts and Supplies Merchant Wholesalers	Х	0.8144	0.9200
2383	Building Finishing Contractors	Χ	0.8142	0.9216
5239	Other Financial Investment Activities	Х	0.8140	0.9055
7213	Rooming and Boarding Houses, Dormitories, and Workers' Camps	X	0.8137	0.9308
5411	Legal Services	Х	0.8131	0.9389
2382	Building Equipment Contractors	X	0.8121	0.9280
4881	Support Activities for Air Transportation	Х	0.8120	0.9290
6112	Junior Colleges	X	0.8108	0.8981
5221	Depository Credit Intermediation	X	0.8103	0.9041
4841	General Freight Trucking	X	0.8096	0.9272
3122	Tobacco Manufacturing		0.8092	0.9273
5191	Other Information Services	X	0.8092	0.9402
1111	Oilseed and Grain Farming	X	0.8085	0.9100
5419	Other Professional, Scientific, and Technical Services	X	0.8079	0.9324
3274	Lime and Gypsum Product Manufacturing	,	0.8068	0.9174
4247	Petroleum and Petroleum Products Merchant Wholesalers	Х	0.8066	0.9425
3251	Basic Chemical Manufacturing	X	0.8062	0.9170
3254	Pharmaceutical and Medicine Manufacturing	X	0.8062	0.9355
4412	Other Motor Vehicle Dealers	X	0.8060	0.9397
1133	Logging	X	0.8055	0.9221
4422	Home Furnishings Stores	X	0.8055	0.9109
4889	Other Support Activities for Transportation	X	0.8053	0.8813
5629	Remediation and Other Waste Management Services	X	0.8033	0.9220
5615	Travel Arrangement and Reservation Services	X	0.8047	0.9125
3259	Other Chemical Product and Preparation Manufacturing		0.8043	0.9123
4411	Automobile Dealers	Х	0.8044	0.9158
		A		0.9138
3112	Grain and Oilseed Milling		0.8034	0.93

Table 3 8 of 27

Table 3: Industries with High Desirability and Compatibility Index Scores (Index > .80)

NAICS4	Description	Existing	DI	CI
2111	Oil and Gas Extraction	Χ	0.8024	0.9372
3256	Soap, Cleaning Compound, and Toilet Preparation Manufacturing	Χ	0.8023	0.9075
1113	Fruit and Tree Nut Farming	Χ	0.8020	0.9388
3342	Communications Equipment Manufacturing	Χ	0.8017	0.9568
3311	Iron and Steel Mills and Ferroalloy Manufacturing		0.8009	0.9286
3346	Manufacturing and Reproducing Magnetic and Optical Media		0.8008	0.9254
4922	Local Messengers and Local Delivery	Χ	0.8008	0.9518
3253	Pesticide, Fertilizer, and Other Agricultural Chemical Manufacturing		0.8004	0.9162
3391	Medical Equipment and Supplies Manufacturing	Χ	0.8003	0.9234

Table 3 9 of 27

Table 4: Industries with High Desirability and Compatibility Index Scores (Index > .80)

NAICS4	Description	Count
111	Crop Production	2
113	Forest and Logging	2
211	Oil and Gas Extraction	1
212	Mining ( except Oil and Gas)	1
221	Utilities	2
238	Specialty Trade Contractors	2
311	Food Manufacturing	1
312	Beverage and Tobacco Product Manufacturing	1
324	Petroleum and Coal Products Manufacturing	1
325	Chemical Manufacturing	5
327	Nonmetallic Mineral Product Manufacturing	2
331	Primary Metal Manufacturing	1
334	Computer and Electronic Product Manufacturing	6
339	Miscellaneous Manufacturing	1
423	Merchant Wholesalers, Durable Goods	8
424	Merchant Wholesalers, Nondurable Goods	9
441	Motor Vehicle and Parts Dealers	2
442	Furniture and Home Furnishings Stores	2
481	Air Transportation	2
482	Rail Transportation	1
483	Water Transportation	1
484	Truck Transportation	1
486	Pipeline Transportation	3
487	Scenic and Sightseeing Transportation	3
488	Support Activities for Transportation	5
492	Couriers and Messengers	1
511	Publishing Industries	2
512	Motion Picture and Sound Recording Industries	1
515	Broadcasting	2
517	Telecommunications	2
518	Data Processing, Hosting, and Related Services	1
522	Credit Intermediation and Related Activities	3
523	Securities, Commodity Contracts, and Other Financial Investments and Related Activities	
524	Insurance Carriers and Related Activities	2
532	Rental and Leasing Services	2
533	Lessors of Nonfinancial Intangible Assets	1
541	Professional, Scientific, and Technical Services	9
551	Management of Companies and Enterprises	1
561	Administrative and Support Services	1
562	Waste Management and Remediation Services	1
611	Educational Services	2
621	Ambulatory Health Care Services	2
711	Performing Arts, Spectator Sports, and Related Industries	1

Table 4 10 of 27

721	Accomodation	1
813	Religious, Grantmaking, Civic, Professional, and Similar Organizations	3

Table 4 11 of 27

Table 5: Santa Fe County, NM Target Industries

NAICS4	Description	Existing	DI	CI
1113	Fruit and Tree Nut Farming	Χ	0.8020	0.9388
2211	Electric Power Generation, Transmission and Distribution	Χ	0.8355	0.9239
3254	Pharmaceutical and Medicine Manufacturing	Χ	0.8062	0.9355
3273	Cement and Concrete Product Manufacturing		0.8206	0.9173
3341	Computer and Peripheral Equipment Manufacturing		0.8378	0.9400
3342	Communications Equipment Manufacturing	X	0.8017	0.9568
3343	Audio and Video Equipment Manufacturing	Χ	0.8227	0.9293
3344	Semiconductor and Other Electronic Component Manufacturing		0.8591	0.9107
3345	Navigational, Measuring, Electromedical, and Control Instruments Manufacturing	Χ	0.8212	0.9185
3346	Manufacturing and Reproducing Magnetic and Optical Media		0.8008	0.9254
3391	Medical Equipment and Supplies Manufacturing	Χ	0.8003	0.9234
4239	Miscellaneous Durable Goods Merchant Wholesalers	Χ	0.8163	0.9309
4811	Scheduled Air Transportation	Χ	0.8603	0.9299
4879	Scenic and Sightseeing Transportation, Other	Χ	0.8347	0.9328
4881	Support Activities for Air Transportation	X	0.8120	0.9290
4889	Other Support Activities for Transportation	Χ	0.8053	0.8813
4931	Warehousing and Storage	Χ	0.8170	0.9156
5112	Software Publishers	Χ	0.8764	0.9391
5121	Motion Picture and Video Industries	Χ	0.8428	0.9262
5179	Other Telecommunications	X	0.8458	0.9455
5182	Data Processing, Hosting, and Related Services	Χ	0.8509	0.9474
5191	Other Information Services	X	0.8092	0.9402
5239	Other Finance Investment Activities	Χ	0.8140	0.9055
5413	Architectural, Engineering, and Related Services	X	0.8440	0.9209
5414	Specialized Design Services	Χ	0.8150	0.9207
5415	Computer Systems Design and Related Services	Χ	0.8527	0.9263
5416	Management, Scientific, and Technical Consulting Services	X	0.8404	0.9312
5417	Scientific Research and Development Services	Χ	0.8751	0.9259
5419	Other Professional, Scientific, and Technical Services	X	0.8079	0.9324
5511	Management of Companies and Enterprises	Χ	0.8803	0.9128
5615	Travel Arrangement and Reservation Services	Χ	0.8045	0.9125
6214	Outpatient Care Centers	Χ	0.8526	0.9153
6215	Medical and Diagnostic Laboratories	Χ	0.8320	0.9241
6231	Nursing Care Facilities (Skilled Nursing Facilities)	Χ	0.7736	0.9474
7139	Other Amusement and Recreation Industries	Χ	0.7745	0.9388

Table 5 12 of 27

Table 6: Industries with High Desirability Index Scores (DI > .80)

Table 6:	industries with High Desirability Index Scores (DI > .80)			
NAICS4	Description	Existing	DI	CI
4861	Pipeline Transportation of Crude Oil	Х	0.9766	0.9798
4869	Other Pipeline Transportation	Х	0.9738	0.9001
4862	Pipeline Transportation of Natural Gas	X	0.9360	0.9177
5152	Cable and Other Subscription Programming	X	0.9235	0.9348
2212	Natural Gas Distribution	X	0.8814	0.9392
5511	Management of Companies and Enterprises	Х	0.8803	0.9128
5112	Software Publishers	Χ	0.8764	0.9391
5417	Scientific Research and Development Services	Х	0.8751	0.9259
5331	Lessors of Nonfinancial Intangible Assets (except Copyrighted Works)	Χ	0.8673	0.9283
4242	Drugs and Druggists' Sundries Merchant Wholesalers	Х	0.8630	0.9264
4234	Professional and Commercial Equipment and Supplies Merchant Wholesalers	Χ	0.8621	0.9285
4811	Scheduled Air Transportation	Х	0.8603	0.9299
3344	Semiconductor and Other Electronic Component Manufacturing		0.8591	0.9107
5241	Insurance Carriers	Х	0.8567	0.9528
4236	Household Appliances and Electrical and Electronic Goods Merchant Wholesalers	Х	0.8538	0.9238
5415	Computer Systems Design and Related Services	Х	0.8527	0.9263
6214	Outpatient Care Centers	X	0.8526	0.9153
4882	Support Activities for Rail Transportation	X	0.8521	0.9154
5231	Securities and Commodity Contracts Intermediation and Brokerage	X	0.8517	0.9294
5182	Data Processing, Hosting, and Related Services	X	0.8509	0.9474
3241	Petroleum and Coal Products Manufacturing	X	0.8499	0.9217
5232	Securities and Commodity Exchanges	X	0.8487	0.9379
4812	Nonscheduled Air Transportation	X	0.8478	0.9184
2121	Coal Mining	Α	0.8465	0.9570
5179	Other Telecommunications	Х	0.8458	0.9455
1131	Timber Tract Operations	X	0.8455	0.9245
6113	Colleges, Universities, and Professional Schools	X	0.8448	0.9400
5413	Architectural, Engineering, and Related Services	X	0.8440	0.9209
4883	Support Activities for Water Transportation	X	0.8439	0.9241
5121	Motion Picture and Video Industries	X	0.8428	0.9262
5223	Activities Related to Credit Intermediation	X	0.8426	0.9351
4248	Beer, Wine, and Distilled Alcoholic Beverage Merchant Wholesalers	X	0.8416	0.9331
4872	Scenic and Sightseeing Transportation, Water	x	0.8414	0.9385
4237	Hardware, and Plumbing and Heating Equipment and Supplies Merchant Wholesalers	X	0.8404	0.9232
5416	Management, Scientific, and Technical Consulting Services	X	0.8404	0.9312
5242	Agencies, Brokerages, and Other Insurance Related Activities	X	0.8400	0.9130
5412	Accounting, Tax Preparation, Bookkeeping, and Payroll Services	X	0.8398	0.9503
5418	Advertising, Public Relations, and Related Services	X	0.8386	0.9299
3341	Computer and Peripheral Equipment Manufacturing	^	0.8378	0.9400
4241	Paper and Paper Product Merchant Wholesalers	Х	0.8378	0.9400
5222		X		0.9234
4238	Nondepository Credit Intermediation  Machinery, Equipment, and Supplies Merchant Wholesalers	X	0.8369 0.8366	0.9212
4236	Chemical and Allied Products Merchant Wholesalers	X	0.8358	0.9213
2211		X		0.9133
	Electric Power Generation, Transmission and Distribution		0.8355	
4235	Metal and Mineral (except Petroleum) Merchant Wholesalers	X	0.8348	0.9219
4879	Scenic and Sightseeing Transportation, Other	X	0.8347	0.9328
7114	Agents and Managers for Artists, Athletes, Entertainers, and Other Public Figures	X	0.8321	0.9133
5321	Automotive Equipment Rental and Leasing  Medical and Discreptic Laboratories	X	0.8320	0.9076
6215	Medical and Diagnostic Laboratories	Х	0.8320	0.9241

Table 6 13 of 27

Table 6: Industries with High Desirability Index Scores (DI > .80)

Table 6:	Industries with High Desirability Index Scores (DI > .80)			
NAICS4	Description	Existing	DI	CI
4233	Lumber and Other Construction Materials Merchant Wholesalers	Х	0.8311	0.9215
4244	Grocery and Related Product Merchant Wholesalers	X	0.8309	0.9294
4832	Inland Water Transportation	Х	0.8299	0.9388
4249	Miscellaneous Nondurable Goods Merchant Wholesalers	X	0.8296	0.9302
4821	Rail Transportation	X	0.8288	0.9221
4871	Scenic and Sightseeing Transportation, Land	X	0.8277	0.9224
5111	Newspaper, Periodical, Book, and Directory Publishers	X	0.8273	0.9197
4245	Farm Product Raw Material Merchant Wholesalers	X	0.8272	0.9273
4885	Freight Transportation Arrangement	X	0.8249	0.9134
4243	Apparel, Piece Goods, and Notions Merchant Wholesalers	X	0.8231	0.9255
3343	Audio and Video Equipment Manufacturing	X	0.8227	0.9293
8133	Social Advocacy Organizations	X	0.8227	0.9020
5151	Radio and Television Broadcasting	X	0.8224	0.9459
4421	Furniture Stores	Х	0.8223	0.9173
3345	Navigational, Measuring, Electromedical, and Control Instruments Manufacturing	X	0.8212	0.9185
3273	Cement and Concrete Product Manufacturing		0.8206	0.9173
8132	Grantmaking and Giving Services	X	0.8204	0.9524
2131	Support Activities for Mining	X	0.8174	0.9474
4931	Warehousing and Storage	X	0.8170	0.9156
8139	Business, Professional, Labor, Political, and Similar Organizations	X	0.8165	0.9412
5173	Wired and Wireless Telecommunications Carriers	X	0.8164	0.9276
4239	Miscellaneous Durable Goods Merchant Wholesalers	X	0.8163	0.9309
5322	Consumer Goods Rental	X	0.8150	0.9126
5414	Specialized Design Services	X	0.8150	0.9207
4231	Motor Vehicle and Motor Vehicle Parts and Supplies Merchant Wholesalers	X	0.8144	0.9200
2383	Building Finishing Contractors	X	0.8142	0.9216
5239	Other Financial Investment Activities	X	0.8140	0.9055
7213	Rooming and Boarding Houses, Dormitories, and Workers' Camps	X	0.8137	0.9308
5411	Legal Services	X	0.8131	0.9389
2382	Building Equipment Contractors	X	0.8121	0.9280
4881	Support Activities for Air Transportation	X	0.8120	0.9290
6112	Junior Colleges	X	0.8108	0.8981
5221	Depository Credit Intermediation	X	0.8103	0.9041
4841	General Freight Trucking	Х	0.8096	0.9272
3122	Tobacco Manufacturing	V	0.8092	0.9273
5191	Other Information Services	X	0.8092	0.9402
1111	Oilseed and Grain Farming	X	0.8085	0.9100
5419	Other Professional, Scientific, and Technical Services	Х	0.8079	0.9324
3274	Lime and Gypsum Product Manufacturing	V	0.8068	0.9174
4247	Petroleum and Petroleum Products Merchant Wholesalers	X	0.8066	0.9425
3251 3254	Basic Chemical Manufacturing  Pharmacoutical and Madisine Manufacturing	X X	0.8062 0.8062	0.9170
	Pharmaceutical and Medicine Manufacturing Other Meter Vehicle Peolers			0.9355
4412	Other Motor Vehicle Dealers	X X	0.8060	0.9397 0.9221
1133	Logging Homo Eurnishings Stores		0.8055	
4422 4889	Home Furnishings Stores Other Support Activities for Transportation	X X	0.8055 0.8053	0.9109
4889 5629	Other Support Activities for Transportation  Percentage of the Waste Management Services	X	0.8053	0.8813 0.9220
5615	Remediation and Other Waste Management Services  Travel Arrangement and Reservation Services	X		
	Travel Arrangement and Reservation Services Other Chamical Product and Propagation Manufacturing	Χ	0.8045	0.9125
3259	Other Chemical Product and Preparation Manufacturing		0.8044	0.9324

Table 6 14 of 27

Table 6: Industries with High Desirability Index Scores (DI > .80)

NAICS4	Description	Existing	DI	CI
4411	Automobile Dealers	Х	0.8041	0.9158
3112	Grain and Oilseed Milling		0.8034	0.9324
2111	Oil and Gas Extraction	Χ	0.8024	0.9372
3256	Soap, Cleaning Compound, and Toilet Preparation Manufacturing	Χ	0.8023	0.9075
1113	Fruit and Tree Nut Farming	Χ	0.8020	0.9388
3342	Communications Equipment Manufacturing	Χ	0.8017	0.9568
3311	Iron and Steel Mills and Ferroalloy Manufacturing		0.8009	0.9286
3346	Manufacturing and Reproducing Magnetic and Optical Media		0.8008	0.9254
4922	Local Messengers and Local Delivery	Χ	0.8008	0.9518
3253	Pesticide, Fertilizer, and Other Agricultural Chemical Manufacturing		0.8004	0.9162
3391	Medical Equipment and Supplies Manufacturing	Χ	0.8003	0.9234

Table 6 15 of 27

Table 7: Industries with High Compatibility Index Scores (CI > .80)

Table 7:	industries with High Compatibility index scores (Ci > .80)			
NAICS4	Description	Existing	DI	CI
5617	Services to Buildings and Dwellings	Х	0.7694	1.0000
4853	Taxi and Limousine Service	Χ	0.7537	0.9887
8134	Civic and Social Organizations	Χ	0.7818	0.9811
8131	Religious Organizations	Χ	0.7969	0.9806
4861	Pipeline Transportation of Crude Oil	Χ	0.9766	0.9798
4533	Used Merchandise Stores	Χ	0.7860	0.9609
1122	Hog and Pig Farming	Χ	0.7776	0.9588
3149	Other Textile Product Mills	Х	0.7297	0.9579
2121	Coal Mining		0.8465	0.9570
3342	Communications Equipment Manufacturing	Х	0.8017	0.9568
4541	Electronic Shopping and Mail-Order Houses	X	0.7956	0.9563
6114	Business Schools and Computer and Management Training	X	0.7717	0.9532
5241	Insurance Carriers	X	0.8567	0.9528
8132	Grantmaking and Giving Services	X	0.8204	0.9524
4922	Local Messengers and Local Delivery	X	0.8008	0.9518
4543	Direct Selling Establishments	X	0.7688	0.9512
5412	Accounting, Tax Preparation, Bookkeeping, and Payroll Services	X	0.8398	0.9503
3261	Plastics Product Manufacturing	X	0.7391	0.9495
2131	Support Activities for Mining	X	0.8174	0.9474
5182	Data Processing, Hosting, and Related Services	X	0.8509	0.9474
6231	Nursing Care Facilities (Skilled Nursing Facilities)	X	0.7736	0.9474
4512	Book Stores and News Dealers	X	0.7971	0.9472
5151	Radio and Television Broadcasting	X	0.8224	0.9459
5122	Sound Recording Industries	X	0.7789	0.9455
5179	Other Telecommunications	X	0.8458	0.9455
4511	Sporting Goods, Hobby, and Musical Instrument Stores	X	0.7966	0.9452
4441	Building Material and Supplies Dealers	X	0.7916	0.9447
6116	Other Schools and Instruction	X	0.7676	0.9445
8112	Electronic and Precision Equipment Repair and Maintenance	X	0.7672	0.9441
2379	Other Heavy and Civil Engineering Construction	X	0.7391	0.9425
4247	Petroleum and Petroleum Products Merchant Wholesalers	X	0.8066	0.9425
4531	Florists	X	0.7596	0.9425
4855	Charter Bus Industry	X	0.7340	0.9425
5613	Employment Services	X	0.7340	0.9425
6241	Individual and Family Services	X	0.7578	0.9420
7212	RV (Recreational Vehicle) Parks and Recreational Camps	X	0.7926	0.9418
4921	Couriers and Express Delivery Services	X	0.7640	0.9413
4251	Wholesale Electronic Markets and Agents and Brokers	X	0.7793	0.9412
8139	Business, Professional, Labor, Political, and Similar Organizations	X	0.7755	0.9412
5191	Other Information Services	X	0.8103	0.9402
3341	Computer and Peripheral Equipment Manufacturing	^	0.8378	0.9402
6113	Colleges, Universities, and Professional Schools	Х	0.8378	0.9400
8113	Commercial and Industrial Machinery and Equipment (except Automotive and Electronic) Repa		0.7929	0.9398
4412	Other Motor Vehicle Dealers	X	0.8060	0.9397
5313	Activities Related to Real Estate	X	0.8060	0.9397
3231	Printing and Related Support Activities	X	0.7565	0.9398
5621	Waste Collection	X	0.7363	0.9393
2212	Natural Gas Distribution	X	0.8814	0.9393
5112	Software Publishers	X	0.8814	0.9392
3112	JOILWALE LUDIISIELS	^	0.0704	0.3331

Table 7 16 of 27

Table 7: Industries with High Compatibility Index Scores (CI > .80)

	industries with righ compatibility index scores (ci > .80)			
NAICS4	Description	Existing	DI	CI
5411	Legal Services	X	0.8131	0.9389
1113	Fruit and Tree Nut Farming	Х	0.8020	0.9388
4832	Inland Water Transportation	Х	0.8299	0.9388
7139	Other Amusement and Recreation Industries	X	0.7745	0.9388
1152	Support Activities for Animal Production	Х	0.7450	0.9386
4872	Scenic and Sightseeing Transportation, Water	Χ	0.8414	0.9385
2361	Residential Building Construction	Χ	0.7976	0.9380
5232	Securities and Commodity Exchanges	Χ	0.8487	0.9379
3116	Animal Slaughtering and Processing	Х	0.7585	0.9375
3359	Other Electrical Equipment and Component Manufacturing	Χ	0.7744	0.9374
2111	Oil and Gas Extraction	Х	0.8024	0.9372
1124	Sheep and Goat Farming	X	0.7544	0.9367
5619	Other Support Services	Х	0.7833	0.9367
6239	Other Residential Care Facilities	X	0.7749	0.9364
4852	Interurban and Rural Bus Transportation	Х	0.7590	0.9362
1119	Other Crop Farming	Χ	0.6850	0.9360
1153	Support Activities for Forestry	Χ	0.7579	0.9359
5251	Insurance and Employee Benefit Funds	Χ	0.7983	0.9357
8114	Personal and Household Goods Repair and Maintenance	Х	0.7728	0.9356
3254	Pharmaceutical and Medicine Manufacturing	X	0.8062	0.9355
1129	Other Animal Production	Х	0.7548	0.9354
3131	Fiber, Yarn, and Thread Mills		0.7301	0.9352
5223	Activities Related to Credit Intermediation	Х	0.8426	0.9351
5152	Cable and Other Subscription Programming	Χ	0.9235	0.9348
3212	Veneer, Plywood, and Engineered Wood Product Manufacturing	Χ	0.7725	0.9346
3333	Commercial and Service Industry Machinery Manufacturing		0.7897	0.9345
3363	Motor Vehicle Parts Manufacturing	Х	0.7350	0.9344
3271	Clay Product and Refractory Manufacturing	X	0.7810	0.9340
4481	Clothing Stores	Х	0.7784	0.9340
1132	Forest Nurseries and Gathering of Forest Products	X	0.7610	0.9338
3371	Household and Institutional Furniture and Kitchen Cabinet Manufacturing	Х	0.7634	0.9338
3379	Other Furniture Related Product Manufacturing		0.7739	0.9335
3121	Beverage Manufacturing	Х	0.7534	0.9334
3353	Electrical Equipment Manufacturing		0.7977	0.9332
4542	Vending Machine Operators	Х	0.7842	0.9332
4879	Scenic and Sightseeing Transportation, Other	X	0.8347	0.9328
2372	Land Subdivision	Х	0.7805	0.9325
3112	Grain and Oilseed Milling		0.8034	0.9324
3259	Other Chemical Product and Preparation Manufacturing		0.8044	0.9324
5419	Other Professional, Scientific, and Technical Services	Χ	0.8079	0.9324
3272	Glass and Glass Product Manufacturing	Χ	0.7767	0.9321
5616	Investigation and Security Services	X	0.7709	0.9321
1142	Hunting and Trapping	Х	0.7494	0.9319
3324	Boiler, Tank, and Shipping Container Manufacturing		0.7510	0.9319
3369	Other Transportation Equipment Manufacturing		0.7277	0.9319
3151	Apparel Knitting Mills	Χ	0.6743	0.9318
7112	Spectator Sports	Х	0.7585	0.9314
1141	Fishing		0.7965	0.9313
4859	Other Transit and Ground Passenger Transportation	Х	0.7581	0.9312

Table 7 17 of 27

Table 7: Industries with High Compatibility Index Scores (CI > .80)

	industries with righ Compatibility index Scores (Ci > .80)		·	
NAICS4	Description	Existing	DI	CI
5416	Management, Scientific, and Technical Consulting Services	Х	0.8404	0.9312
3334	Ventilation, Heating, Air-Conditioning, and Commercial Refrigeration Equipment Manufacturing		0.7576	0.9311
3219	Other Wood Product Manufacturing	Χ	0.7691	0.9309
4239	Miscellaneous Durable Goods Merchant Wholesalers	X	0.8163	0.9309
7213	Rooming and Boarding Houses, Dormitories, and Workers' Camps	X	0.8137	0.9308
8122	Death Care Services	X	0.7573	0.9308
3119	Other Food Manufacturing	X	0.7730	0.9304
5614	Business Support Services	X	0.7790	0.9303
4249	Miscellaneous Nondurable Goods Merchant Wholesalers	X	0.8296	0.9302
3364	Aerospace Product and Parts Manufacturing	X	0.7698	0.9300
1125	Aquaculture	X	0.7511	0.9299
4811	Scheduled Air Transportation	X	0.8603	0.9299
5418	Advertising, Public Relations, and Related Services	X	0.8386	0.9299
4244	Grocery and Related Product Merchant Wholesalers	X	0.8309	0.9294
5231	Securities and Commodity Contracts Intermediation and Brokerage	X	0.8503	0.9294
3343	Audio and Video Equipment Manufacturing	X	0.8317	0.9293
6115	Technical and Trade Schools	X	0.7481	0.9292
3159	Apparel Accessories and Other Apparel Manufacturing	X	0.7219	0.9290
3335	Metalworking Machinery Manufacturing		0.7360	0.9290
4881	Support Activities for Air Transportation	Х	0.7300	0.9290
6216	Home Health Care Services	X	0.7798	0.9290
1151	Support Activities for Crop Production	X	0.7345	0.9289
3113	Sugar and Confectionery Product Manufacturing	X	0.7935	0.9289
2381	Foundation, Structure, and Building Exterior Contractors	X	0.7778	0.9287
3311	Iron and Steel Mills and Ferroalloy Manufacturing		0.8009	0.9286
3132	Fabric Mills		0.8003	0.9285
4234	Professional and Commercial Equipment and Supplies Merchant Wholesalers	Х	0.8621	0.9285
6111	Elementary and Secondary Schools	X	0.7602	0.9285
5331	Lessors of Nonfinancial Intangible Assets (except Copyrighted Works)	X	0.8673	0.9283
3331	Agriculture, Construction, and Mining Machinery Manufacturing		0.7666	0.9281
2382	Building Equipment Contractors	Х	0.7000	0.9281
3211	Sawmills and Wood Preservation	X	0.7862	0.9279
5611	Office Administrative Services	X	0.7362	0.9278
5173	Wired and Wireless Telecommunications Carriers	X	0.7730	0.9276
3325	Hardware Manufacturing	X	0.7625	0.9274
3122	Tobacco Manufacturing		0.7023	0.9273
4245	Farm Product Raw Material Merchant Wholesalers	Х	0.8032	0.9273
6117	Educational Support Services	X	0.7640	0.9273
8121	Personal Care Services	X	0.7899	0.9273
4841	General Freight Trucking	X	0.7899	0.9273
2123	Nonmetallic Mineral Mining and Quarrying	X	0.8030	0.9272
3332	Industrial Machinery Manufacturing	X	0.7874	0.9271
9261	Administration of Economic Programs		0.7710	0.9271
3372	Office Furniture (including Fixtures) Manufacturing		0.7240	0.9268
3255	Paint, Coating, and Adhesive Manufacturing		0.7744	0.9264
3279	Other Nonmetallic Mineral Product Manufacturing	Х	0.7884	0.9264
3336	Engine, Turbine, and Power Transmission Equipment Manufacturing	٨	0.7884	0.9264
4242	Drugs and Druggists' Sundries Merchant Wholesalers	X	0.7874	0.9264
5415	Computer Systems Design and Related Services	X	0.8527	0.9264
2413	Computer Systems Design and Nelated Scivices	٨	0.0327	0.5203

Table 7 18 of 27

Table 7: Industries with High Compatibility Index Scores (CI > .80)

NAICS4	Description	Existing	DI	CI
5121	Motion Picture and Video Industries	Х	0.8428	0.9262
3315	Foundries		0.7871	0.9260
5417	Scientific Research and Development Services	Χ	0.8751	0.9259
4442	Lawn and Garden Equipment and Supplies Stores	Χ	0.7689	0.9258
6212	Offices of Dentists	Χ	0.7770	0.9256
3314	Nonferrous Metal (except Aluminum) Production and Processing	Χ	0.7747	0.9255
4243	Apparel, Piece Goods, and Notions Merchant Wholesalers	Χ	0.8231	0.9255
3346	Manufacturing and Reproducing Magnetic and Optical Media		0.8008	0.9254
4241	Paper and Paper Product Merchant Wholesalers	Χ	0.8377	0.9254
1121	Cattle Ranching and Farming	Χ	0.7432	0.9253
3352	Household Appliance Manufacturing		0.7772	0.9252
6242	Community Food and Housing, and Emergency and Other Relief Services	Χ	0.6698	0.9252
3312	Steel Product Manufacturing from Purchased Steel		0.7575	0.9249
1112	Vegetable and Melon Farming	Χ	0.7960	0.9248
3366	Ship and Boat Building		0.7409	0.9247
1131	Timber Tract Operations	Χ	0.8455	0.9245
3328	Coating, Engraving, Heat Treating, and Allied Activities	Χ	0.7743	0.9245
3161	Leather and Hide Tanning and Finishing		0.7246	0.9242
8129	Other Personal Services	Χ	0.7694	0.9242
4883	Support Activities for Water Transportation	Χ	0.8439	0.9241
6215	Medical and Diagnostic Laboratories	Χ	0.8320	0.9241
6244	Child Day Care Services	Χ	0.7785	0.9240
2211	Electric Power Generation, Transmission and Distribution	Χ	0.8355	0.9239
3361	Motor Vehicle Manufacturing		0.7726	0.9239
4236	Household Appliances and Electrical and Electronic Goods Merchant Wholesalers	Χ	0.8538	0.9238
7113	Promoters of Performing Arts, Sports, and Similar Events	Χ	0.7962	0.9235
3391	Medical Equipment and Supplies Manufacturing	Χ	0.8003	0.9234
4237	Hardware, and Plumbing and Heating Equipment and Supplies Merchant Wholesalers	Χ	0.8404	0.9232
4431	Electronics and Appliance Stores	Χ	0.7848	0.9232
3115	Dairy Product Manufacturing		0.7796	0.9231
3322	Cutlery and Handtool Manufacturing	Χ	0.7658	0.9228
2373	Highway, Street, and Bridge Construction	Χ	0.7595	0.9224
4871	Scenic and Sightseeing Transportation, Land	Χ	0.8277	0.9224
2362	Nonresidential Building Construction	Χ	0.7760	0.9223
3329	Other Fabricated Metal Product Manufacturing	Χ	0.7544	0.9223
7121	Museums, Historical Sites, and Similar Institutions	Χ	0.7610	0.9223
3365	Railroad Rolling Stock Manufacturing		0.7597	0.9222
1133	Logging	Χ	0.8055	0.9221
4821	Rail Transportation	Χ	0.8288	0.9221
1114	Greenhouse, Nursery, and Floriculture Production	Χ	0.7362	0.9220
5259	Other Investment Pools and Funds	Χ	0.7950	0.9220
5629	Remediation and Other Waste Management Services	Χ	0.8047	0.9220
4235	Metal and Mineral (except Petroleum) Merchant Wholesalers	Χ	0.8348	0.9219
4851	Urban Transit Systems	Χ	0.7304	0.9219
3362	Motor Vehicle Body and Trailer Manufacturing		0.7409	0.9218
3241	Petroleum and Coal Products Manufacturing	Χ	0.8499	0.9217
5312	Offices of Real Estate Agents and Brokers	Χ	0.7649	0.9217
2383	Building Finishing Contractors	Χ	0.8142	0.9216
6232	Residential Intellectual and Developmental Disability, Mental Health, and Substance Abuse Fac	Χ	0.7825	0.9216

Table 7 19 of 27

Table 7: Industries with High Compatibility Index Scores (CI > .80)

	industries with High Compatibility index 3cores (Ci > .80)			
NAICS4	Description	Existing	DI	CI
4233	Lumber and Other Construction Materials Merchant Wholesalers	Χ	0.8311	0.9215
3252	Resin, Synthetic Rubber, and Artificial and Synthetic Fibers and Filaments Manufacturing	Х	0.7871	0.9213
4238	Machinery, Equipment, and Supplies Merchant Wholesalers	Х	0.8366	0.9213
5222	Nondepository Credit Intermediation	Х	0.8369	0.9212
2213	Water, Sewage and Other Systems	Х	0.7393	0.9211
5413	Architectural, Engineering, and Related Services	Х	0.8440	0.9209
3117	Seafood Product Preparation and Packaging		0.7562	0.9207
3321	Forging and Stamping		0.7648	0.9207
5414	Specialized Design Services	Χ	0.8150	0.9207
3169	Other Leather and Allied Product Manufacturing	X	0.7345	0.9204
4231	Motor Vehicle and Motor Vehicle Parts and Supplies Merchant Wholesalers	X	0.8144	0.9200
3152	Cut and Sew Apparel Manufacturing	Х	0.7157	0.9199
3326	Spring and Wire Product Manufacturing		0.7468	0.9199
5111	Newspaper, Periodical, Book, and Directory Publishers	Χ	0.8273	0.9197
4539	Other Miscellaneous Store Retailers	X	0.7491	0.9194
4246	Chemical and Allied Products Merchant Wholesalers	Χ	0.8358	0.9193
5622	Waste Treatment and Disposal	Χ	0.7877	0.9191
4452	Specialty Food Stores	Χ	0.7779	0.9190
3221	Pulp, Paper, and Paperboard Mills	X	0.7577	0.9189
3141	Textile Furnishings Mills	X	0.7024	0.9185
3345	Navigational, Measuring, Electromedical, and Control Instruments Manufacturing	X	0.8212	0.9185
4812	Nonscheduled Air Transportation	Х	0.8478	0.9184
2389	Other Specialty Trade Contractors	X	0.7449	0.9182
5311	Lessors of Real Estate	Х	0.7751	0.9182
3351	Electric Lighting Equipment Manufacturing	Х	0.7773	0.9180
3399	Other Miscellaneous Manufacturing	Х	0.7596	0.9178
4862	Pipeline Transportation of Natural Gas	X	0.9360	0.9177
3262	Rubber Product Manufacturing		0.7585	0.9176
3274	Lime and Gypsum Product Manufacturing		0.8068	0.9174
3273	Cement and Concrete Product Manufacturing		0.8206	0.9173
4421	Furniture Stores	X	0.8223	0.9173
3114	Fruit and Vegetable Preserving and Specialty Food Manufacturing	X	0.7331	0.9172
7223	Special Food Services	X	0.7800	0.9171
3251	Basic Chemical Manufacturing	Х	0.8062	0.9170
3313	Alumina and Aluminum Production and Processing		0.7841	0.9163
3253	Pesticide, Fertilizer, and Other Agricultural Chemical Manufacturing	V	0.8004	0.9162
3323	Architectural and Structural Metals Manufacturing	X	0.7529	0.9162
4411	Automobile Dealers	X	0.8041	0.9158
4931	Warehousing and Storage	X	0.8170	0.9156
6233	Continuing Care Retirement Communities and Assisted Living Facilities for the Elderly	X	0.7782	0.9155
4882	Support Activities for Rail Transportation	X	0.8521	0.9154
4461 6214	Health and Personal Care Stores	X X	0.7916 0.8526	0.9153 0.9153
	Outpatient Care Centers  Machine Shops: Turned Broduct: and Screw, Nut. and Bolt Manufacturing			
3327 3162	Machine Shops; Turned Product; and Screw, Nut, and Bolt Manufacturing	Х	0.7724 0.7639	0.9152 0.9149
3162	Footwear Manufacturing Animal Food Manufacturing	Х		0.9149
3222	Converted Paper Product Manufacturing	٨	0.7331 0.7620	0.9147
4248	Beer, Wine, and Distilled Alcoholic Beverage Merchant Wholesalers	Х	0.7620	0.9140
4885	Freight Transportation Arrangement	X	0.8416	0.9137
4003	Treight transportation Arrangement	^	0.0243	0.9134

Table 7 20 of 27

Table 7: Industries with High Compatibility Index Scores (CI > .80)

NAICS4	Description	Existing	DI	CI
NAIC34	Description	EXISTING	ы	CI
6243	Vocational Rehabilitation Services	X	0.7361	0.9134
7114	Agents and Managers for Artists, Athletes, Entertainers, and Other Public Figures	X	0.8321	0.9133
5242	Agencies, Brokerages, and Other Insurance Related Activities	X	0.8400	0.9130
5511	Management of Companies and Enterprises	X	0.8803	0.9128
5322	Consumer Goods Rental	X	0.8150	0.9126
5615	Travel Arrangement and Reservation Services	X	0.8045	0.9125
3133	Textile and Fabric Finishing and Fabric Coating Mills	Χ	0.7367	0.9117
4422	Home Furnishings Stores	Χ	0.8055	0.9109
3344	Semiconductor and Other Electronic Component Manufacturing		0.8591	0.9107
5323	General Rental Centers	X	0.7950	0.9101
1111	Oilseed and Grain Farming	Χ	0.8085	0.9100
3339	Other General Purpose Machinery Manufacturing	Χ	0.7905	0.9097
4523	General Merchandise Stores, including Warehouse Clubs and Supercenters	Χ	0.7482	0.9085
2371	Utility System Construction	X	0.7865	0.9076
5321	Automotive Equipment Rental and Leasing	X	0.8320	0.9076
3256	Soap, Cleaning Compound, and Toilet Preparation Manufacturing	X	0.8023	0.9075
3118	Bakeries and Tortilla Manufacturing	Χ	0.7390	0.9064
7131	Amusement Parks and Arcades	X	0.7202	0.9062
7225	Restaurants and Other Eating Places	Χ	0.7624	0.9057
5239	Other Financial Investment Activities	X	0.8140	0.9055
5221	Depository Credit Intermediation	Χ	0.8103	0.9041
4482	Shoe Stores	X	0.7934	0.9034
8133	Social Advocacy Organizations	Χ	0.8227	0.9020
8123	Drycleaning and Laundry Services	X	0.7695	0.9012
4451	Grocery Stores	Χ	0.7770	0.9011
4869	Other Pipeline Transportation	Χ	0.9738	0.9001
6112	Junior Colleges	X	0.8108	0.8981
2122	Metal Ore Mining		0.7869	0.8919
4483	Jewelry, Luggage, and Leather Goods Stores	X	0.7491	0.8876
4889	Other Support Activities for Transportation	X	0.8053	0.8813

Table 7 21 of 27

Table 8: Compatibility Index and Desirability Index Scores - All Industries

	Compatibility index and Desirability index Scores - All industries			
NAICS4	Description	Existing	DI	CI
1111	Oilseed and Grain Farming	Χ	0.8085	0.9100
1112	Vegetable and Melon Farming	X	0.7960	0.9248
1113	Fruit and Tree Nut Farming	Χ	0.8020	0.9388
1114	Greenhouse, Nursery, and Floriculture Production	Χ	0.7362	0.9220
1119	Other Crop Farming	Χ	0.6850	0.9360
1121	Cattle Ranching and Farming	X	0.7432	0.9253
1122	Hog and Pig Farming	Х	0.7776	0.9588
1124	Sheep and Goat Farming	Х	0.7544	0.9367
1125	Aquaculture	X	0.7511	0.9299
1129	Other Animal Production	Х	0.7548	0.9354
1131	Timber Tract Operations	Х	0.8455	0.9245
1132	Forest Nurseries and Gathering of Forest Products	X	0.7610	0.9338
1133	Logging	X	0.8055	0.9221
1141	Fishing		0.7965	0.9313
1142	Hunting and Trapping	Χ	0.7494	0.9319
1151	Support Activities for Crop Production	X	0.7345	0.9289
1152	Support Activities for Animal Production	X	0.7450	0.9386
1153	Support Activities for Forestry	X	0.7579	0.9359
2111	Oil and Gas Extraction	X	0.8024	0.9372
2121	Coal Mining	,	0.8465	0.9570
2122	Metal Ore Mining		0.7869	0.8919
2123	Nonmetallic Mineral Mining and Quarrying	Х	0.7874	0.9271
2131	Support Activities for Mining	X	0.8174	0.9474
2211	Electric Power Generation, Transmission and Distribution	X	0.8355	0.9239
2212	Natural Gas Distribution	X	0.8814	0.9392
2213	Water, Sewage and Other Systems	X	0.7393	0.9332
2361	Residential Building Construction	X	0.7976	0.9380
2362	Nonresidential Building Construction	X	0.7760	0.9223
2371	Utility System Construction	X	0.7865	0.9076
2372	Land Subdivision	X	0.7805	0.9325
2372	Highway, Street, and Bridge Construction	X	0.7595	0.9224
2379	Other Heavy and Civil Engineering Construction	X	0.7391	0.9425
2381	Foundation, Structure, and Building Exterior Contractors	X	0.7778	0.9287
2382	Building Equipment Contractors	X	0.8121	0.9280
2383	Building Finishing Contractors	X	0.8142	0.9216
2389	Other Specialty Trade Contractors	X	0.7449	0.9182
3111	Animal Food Manufacturing	X	0.7331	0.9147
3112	Grain and Oilseed Milling	,	0.8034	0.9324
3113	Sugar and Confectionery Product Manufacturing	Χ	0.7935	0.9289
3114	Fruit and Vegetable Preserving and Specialty Food Manufacturing	X	0.7331	0.9172
3115	Dairy Product Manufacturing	^	0.7796	0.9231
3116	Animal Slaughtering and Processing	Х	0.7585	0.9375
3117	Seafood Product Preparation and Packaging	^	0.7562	0.9207
3118	Bakeries and Tortilla Manufacturing	Х	0.7390	0.9064
3119	Other Food Manufacturing	X	0.7330	0.9304
3121	Beverage Manufacturing	X	0.7534	0.9334
3122	Tobacco Manufacturing	^	0.8092	0.9273
3131	Fiber, Yarn, and Thread Mills		0.7301	0.9352
3131	Fabric Mills		0.7301	0.9332
3132	I UDITIC IVIIIID		0.7277	0.3203

Table 8 22 of 27

Table 8: Compatibility Index and Desirability Index Scores - All Industries

NAICS4	Description	Existing	DI	CI
3133	Textile and Fabric Finishing and Fabric Coating Mills	Χ	0.7367	0.9117
3141	Textile Furnishings Mills	Χ	0.7024	0.9185
3149	Other Textile Product Mills	Χ	0.7297	0.9579
3151	Apparel Knitting Mills	Х	0.6743	0.9318
3152	Cut and Sew Apparel Manufacturing	Х	0.7157	0.9199
3159	Apparel Accessories and Other Apparel Manufacturing	X	0.7219	0.9290
3161	Leather and Hide Tanning and Finishing		0.7246	0.9242
3162	Footwear Manufacturing		0.7639	0.9149
3169	Other Leather and Allied Product Manufacturing	Х	0.7345	0.9204
3211	Sawmills and Wood Preservation	X	0.7862	0.9279
3212	Veneer, Plywood, and Engineered Wood Product Manufacturing	Х	0.7725	0.9346
3219	Other Wood Product Manufacturing	X	0.7691	0.9309
3221	Pulp, Paper, and Paperboard Mills	Х	0.7577	0.9189
3222	Converted Paper Product Manufacturing		0.7620	0.9140
3231	Printing and Related Support Activities	Χ	0.7565	0.9393
3241	Petroleum and Coal Products Manufacturing	Χ	0.8499	0.9217
3251	Basic Chemical Manufacturing	Χ	0.8062	0.9170
3252	Resin, Synthetic Rubber, and Artificial and Synthetic Fibers and Filaments Manufacturing	Х	0.7871	0.9213
3253	Pesticide, Fertilizer, and Other Agricultural Chemical Manufacturing		0.8004	0.9162
3254	Pharmaceutical and Medicine Manufacturing	Χ	0.8062	0.9355
3255	Paint, Coating, and Adhesive Manufacturing		0.7932	0.9264
3256	Soap, Cleaning Compound, and Toilet Preparation Manufacturing	Χ	0.8023	0.9075
3259	Other Chemical Product and Preparation Manufacturing		0.8044	0.9324
3261	Plastics Product Manufacturing	Χ	0.7391	0.9495
3262	Rubber Product Manufacturing		0.7585	0.9176
3271	Clay Product and Refractory Manufacturing	Χ	0.7810	0.9340
3272	Glass and Glass Product Manufacturing	Χ	0.7767	0.9321
3273	Cement and Concrete Product Manufacturing		0.8206	0.9173
3274	Lime and Gypsum Product Manufacturing		0.8068	0.9174
3279	Other Nonmetallic Mineral Product Manufacturing	Χ	0.7884	0.9264
3311	Iron and Steel Mills and Ferroalloy Manufacturing		0.8009	0.9286
3312	Steel Product Manufacturing from Purchased Steel		0.7575	0.9249
3313	Alumina and Aluminum Production and Processing		0.7841	0.9163
3314	Nonferrous Metal (except Aluminum) Production and Processing	Χ	0.7747	0.9255
3315	Foundries		0.7871	0.9260
3321	Forging and Stamping		0.7648	0.9207
3322	Cutlery and Handtool Manufacturing	Χ	0.7658	0.9228
3323	Architectural and Structural Metals Manufacturing	Χ	0.7529	0.9162
3324	Boiler, Tank, and Shipping Container Manufacturing		0.7510	0.9319
3325	Hardware Manufacturing	Χ	0.7625	0.9274
3326	Spring and Wire Product Manufacturing		0.7468	0.9199
3327	Machine Shops; Turned Product; and Screw, Nut, and Bolt Manufacturing	Χ	0.7724	0.9152
3328	Coating, Engraving, Heat Treating, and Allied Activities	X	0.7743	0.9245
3329	Other Fabricated Metal Product Manufacturing	X	0.7544	0.9223
3331	Agriculture, Construction, and Mining Machinery Manufacturing		0.7666	0.9281
3332	Industrial Machinery Manufacturing	Χ	0.7716	0.9271
3333	Commercial and Service Industry Machinery Manufacturing		0.7897	0.9345
3334	Ventilation, Heating, Air-Conditioning, and Commercial Refrigeration Equipment Manufacturin		0.7576	0.9311
3335	Metalworking Machinery Manufacturing		0.7360	0.9290

Table 8 23 of 27

Table 8: Compatibility Index and Desirability Index Scores - All Industries

Engine, Turbine, and Power Transmission Equipment Manufacturing Other General Purpose Machinery Manufacturing Computer and Peripheral Equipment Manufacturing Communications Equipment Manufacturing	Х	0.7874	0.9264
Other General Purpose Machinery Manufacturing Computer and Peripheral Equipment Manufacturing Communications Equipment Manufacturing	X	0.7005	
Computer and Peripheral Equipment Manufacturing Communications Equipment Manufacturing		0.7905	0.9097
Communications Equipment Manufacturing		0.8378	0.9400
	Х	0.8017	0.9568
Audio and Video Equipment Manufacturing	Х	0.8227	0.9293
Semiconductor and Other Electronic Component Manufacturing		0.8591	0.9107
Navigational, Measuring, Electromedical, and Control Instruments Manufacturing	X	0.8212	0.9185
Manufacturing and Reproducing Magnetic and Optical Media		0.8008	0.9254
Electric Lighting Equipment Manufacturing	X	0.7773	0.9180
Household Appliance Manufacturing		0.7772	0.9252
Electrical Equipment Manufacturing		0.7977	0.9332
Other Electrical Equipment and Component Manufacturing	Х	0.7744	0.9374
Motor Vehicle Manufacturing		0.7726	0.9239
Motor Vehicle Body and Trailer Manufacturing		0.7409	0.9218
Motor Vehicle Parts Manufacturing	Χ	0.7350	0.9344
Aerospace Product and Parts Manufacturing	Х	0.7698	0.9300
Railroad Rolling Stock Manufacturing		0.7597	0.9222
Ship and Boat Building		0.7409	0.9247
Other Transportation Equipment Manufacturing		0.7277	0.9319
Household and Institutional Furniture and Kitchen Cabinet Manufacturing	Х	0.7634	0.9338
Office Furniture (including Fixtures) Manufacturing		0.7744	0.9268
		0.7739	0.9335
Medical Equipment and Supplies Manufacturing	Χ	0.8003	0.9234
	Х	0.7596	0.9178
Motor Vehicle and Motor Vehicle Parts and Supplies Merchant Wholesalers	Х	0.8144	0.9200
Lumber and Other Construction Materials Merchant Wholesalers	Х	0.8311	0.9215
Professional and Commercial Equipment and Supplies Merchant Wholesalers	Χ	0.8621	0.9285
Metal and Mineral (except Petroleum) Merchant Wholesalers	Х	0.8348	0.9219
Household Appliances and Electrical and Electronic Goods Merchant Wholesalers	Χ	0.8538	0.9238
Hardware, and Plumbing and Heating Equipment and Supplies Merchant Wholesalers	Х	0.8404	0.9232
	Х	0.8366	0.9213
Miscellaneous Durable Goods Merchant Wholesalers	X	0.8163	0.9309
	X	0.8377	0.9254
Drugs and Druggists' Sundries Merchant Wholesalers	X	0.8630	0.9264
	X	0.8231	0.9255
Grocery and Related Product Merchant Wholesalers	Х	0.8309	0.9294
Farm Product Raw Material Merchant Wholesalers	Χ	0.8272	0.9273
Chemical and Allied Products Merchant Wholesalers	Х	0.8358	0.9193
Petroleum and Petroleum Products Merchant Wholesalers	Х	0.8066	0.9425
	Х	0.8416	0.9137
Miscellaneous Nondurable Goods Merchant Wholesalers	Х	0.8296	0.9302
			0.9412
Automobile Dealers			0.9158
Other Motor Vehicle Dealers			0.9397
			0.9173
			0.9109
-			0.9232
			0.9447
			0.9258
	Household Appliance Manufacturing Electrical Equipment Manufacturing Other Electrical Equipment and Component Manufacturing Motor Vehicle Manufacturing Motor Vehicle Body and Trailer Manufacturing Motor Vehicle Parts Manufacturing Aerospace Product and Parts Manufacturing Railroad Rolling Stock Manufacturing Railroad Rolling Stock Manufacturing Ship and Boat Building Other Transportation Equipment Manufacturing Household and Institutional Furniture and Kitchen Cabinet Manufacturing Office Furniture (including Fixtures) Manufacturing Office Furniture Related Product Manufacturing Other Furniture Related Product Manufacturing Medical Equipment and Supplies Manufacturing Other Miscellaneous Manufacturing Motor Vehicle and Motor Vehicle Parts and Supplies Merchant Wholesalers Lumber and Other Construction Materials Merchant Wholesalers Professional and Commercial Equipment and Supplies Merchant Wholesalers Metal and Mineral (except Petroleum) Merchant Wholesalers Household Appliances and Electrical and Electronic Goods Merchant Wholesalers Hardware, and Plumbing and Heating Equipment and Supplies Merchant Wholesalers Machinery, Equipment, and Supplies Merchant Wholesalers Miscellaneous Durable Goods Merchant Wholesalers Paper and Paper Product Merchant Wholesalers Paper and Paper Product Merchant Wholesalers Paper and Paper Product Merchant Wholesalers  Grocery and Related Product Merchant Wholesalers Farm Product Raw Material Merchant Wholesalers Farm Product Raw Material Merchant Wholesalers Farm Product Raw Material Merchant Wholesalers Petroleum and Petroleum Products Merchant Wholesalers Petroleum and Petroleum Products Merchant Wholesalers Petroleum and Detroleum Products Merchant Wholesalers  Miscellaneous Nondurable Goods Merchant Wholesalers  Miscellaneous Nondurable Goods Merchant Wholesalers	Household Appliance Manufacturing Electrical Equipment Manufacturing  Other Electrical Equipment and Component Manufacturing  Motor Vehicle Manufacturing  Motor Vehicle Body and Trailer Manufacturing  Motor Vehicle Body and Trailer Manufacturing  Motor Vehicle Body and Trailer Manufacturing  Motor Vehicle Sody and Trailer Manufacturing  X Aerospace Product and Parts Manufacturing  X Railroad Rolling Stock Manufacturing  Ship and Boat Building  Other Transportation Equipment Manufacturing  Household and Institutional Furniture and Kitchen Cabinet Manufacturing  Office Furniture (including Fixtures) Manufacturing  Other Furniture Related Product Manufacturing  Other Furniture Related Product Manufacturing  Motor Vehicle and Motor Vehicle Parts and Supplies Merchant Wholesalers  X Deffice and Motor Vehicle Parts and Supplies Merchant Wholesalers  X Professional and Commercial Equipment and Supplies Merchant Wholesalers  X Metal and Mineral (except Petroleum) Merchant Wholesalers  X Household Appliances and Electrical and Electronic Goods Merchant Wholesalers  X Hardware, and Plumbing and Heating Equipment and Supplies Merchant Wholesalers  X Machinery, Equipment, and Supplies Merchant Wholesalers  X Porgs and Druggists' Sundries Merchant Wholesalers  X Porgs	Household Appliance Manufacturing 0.7772 Electrical Equipment Manufacturing 0.7974 Motor Vehicle Equipment and Component Manufacturing 0.7726 Motor Vehicle Manufacturing 0.7726 Motor Vehicle Body and Trailer Manufacturing 0.7736 Motor Vehicle Body and Trailer Manufacturing 0.7350 Motor Vehicle Parts Manufacturing 0.7350 Aerospace Product and Parts Manufacturing 0.7350 Aerospace Product and Parts Manufacturing 0.7598 Railroad Rolling Stock Manufacturing 0.7597 Aerospace Product and Parts Manufacturing 0.7599 Other Transportation Equipment Manufacturing 0.7740 Household and Institutional Furniture and Kitchen Cabinet Manufacturing 0.7747 Household and Institutional Furniture and Kitchen Cabinet Manufacturing 0.7734 Office Furniture (including Fixtures) Manufacturing 0.7734 Office Furniture Related Product Manufacturing 0.7739 Medical Equipment and Supplies Merchant Wholesalers 0.7596 Motor Vehicle and Motor Vehicle Parts and Supplies Merchant Wholesalers 0.7596 Motor Vehicle and Motor Vehicle Parts and Supplies Merchant Wholesalers 0.7596 Motor Vehicle and Motor Vehicle Parts and Supplies Merchant Wholesalers 0.7596 Metal and Mineral (except Petroleum) Merchant Wholesalers 0.7596 Metal and Mineral (except Petroleum) Merchant Wholesalers 0.7596 Metal and Mineral (except Petroleum) Merchant Wholesalers 0.7597 Motor Vehicle Dados Merchant Wholesalers 0.7597 Motor Vehicle Daders 0.7597 Motor Vehicle Daders 0.7597 Motor V

Table 8 24 of 27

Table 8: Compatibility Index and Desirability Index Scores - All Industries

NAICS4	Description	Existing	DI	CI
4451	Grocery Stores	Х	0.7770	0.9011
4452	Specialty Food Stores	X	0.7779	0.9190
4461	Health and Personal Care Stores	Х	0.7916	0.9153
4481	Clothing Stores	X	0.7784	0.9340
4482	Shoe Stores	Х	0.7934	0.9034
4483	Jewelry, Luggage, and Leather Goods Stores	Х	0.7491	0.8876
4511	Sporting Goods, Hobby, and Musical Instrument Stores	Х	0.7966	0.9452
4512	Book Stores and News Dealers	X	0.7971	0.9472
4523	General Merchandise Stores, including Warehouse Clubs and Supercenters	Х	0.7482	0.9085
4531	Florists	Х	0.7596	0.9425
4533	Used Merchandise Stores	Х	0.7860	0.9609
4539	Other Miscellaneous Store Retailers	X	0.7491	0.9194
4541	Electronic Shopping and Mail-Order Houses	Х	0.7956	0.9563
4542	Vending Machine Operators	Χ	0.7842	0.9332
4543	Direct Selling Establishments	Х	0.7688	0.9512
4811	Scheduled Air Transportation	X	0.8603	0.9299
4812	Nonscheduled Air Transportation	Х	0.8478	0.9184
4821	Rail Transportation	Χ	0.8288	0.9221
4832	Inland Water Transportation	Х	0.8299	0.9388
4841	General Freight Trucking	X	0.8096	0.9272
4851	Urban Transit Systems	Х	0.7304	0.9219
4852	Interurban and Rural Bus Transportation	Х	0.7590	0.9362
4853	Taxi and Limousine Service	Х	0.7537	0.9887
4855	Charter Bus Industry	Х	0.7340	0.9425
4859	Other Transit and Ground Passenger Transportation	Х	0.7581	0.9312
4861	Pipeline Transportation of Crude Oil	Х	0.9766	0.9798
4862	Pipeline Transportation of Natural Gas	Х	0.9360	0.9177
4869	Other Pipeline Transportation	Х	0.9738	0.9001
4871	Scenic and Sightseeing Transportation, Land	Х	0.8277	0.9224
4872	Scenic and Sightseeing Transportation, Water	Χ	0.8414	0.9385
4879	Scenic and Sightseeing Transportation, Other	Х	0.8347	0.9328
4881	Support Activities for Air Transportation	Χ	0.8120	0.9290
4882	Support Activities for Rail Transportation	Х	0.8521	0.9154
4883	Support Activities for Water Transportation	Χ	0.8439	0.9241
4885	Freight Transportation Arrangement	X	0.8249	0.9134
4889	Other Support Activities for Transportation	X	0.8053	0.8813
4921	Couriers and Express Delivery Services	Х	0.7640	0.9413
4922	Local Messengers and Local Delivery	X	0.8008	0.9518
4931	Warehousing and Storage	Х	0.8170	0.9156
5111	Newspaper, Periodical, Book, and Directory Publishers	Х	0.8273	0.9197
5112	Software Publishers	Х	0.8764	0.9391
5121	Motion Picture and Video Industries	Х	0.8428	0.9262
5122	Sound Recording Industries	X	0.7789	0.9455
5151	Radio and Television Broadcasting	Х	0.8224	0.9459
5152	Cable and Other Subscription Programming	Х	0.9235	0.9348
5173	Wired and Wireless Telecommunications Carriers	Χ	0.8164	0.9276
5179	Other Telecommunications	Х	0.8458	0.9455
5182	Data Processing, Hosting, and Related Services	Χ	0.8509	0.9474
5191	Other Information Services	Х	0.8092	0.9402

Table 8 25 of 27

Table 8: Compatibility Index and Desirability Index Scores - All Industries

	Compatibility index and Desirability index Scores - All industries			
NAICS4	Description	Existing	DI	CI
5221	Depository Credit Intermediation	Χ	0.8103	0.9041
5222	Nondepository Credit Intermediation	X	0.8369	0.9212
5223	Activities Related to Credit Intermediation	X	0.8426	0.9351
5231	Securities and Commodity Contracts Intermediation and Brokerage	X	0.8517	0.9294
5232	Securities and Commodity Exchanges	X	0.8487	0.9379
5239	Other Financial Investment Activities	X	0.8140	0.9055
5241	Insurance Carriers	X	0.8567	0.9528
5242	Agencies, Brokerages, and Other Insurance Related Activities	X	0.8400	0.9130
5251	Insurance and Employee Benefit Funds	X	0.7983	0.9357
5259	Other Investment Pools and Funds	X	0.7950	0.9220
5311	Lessors of Real Estate	X	0.7751	0.9182
5312	Offices of Real Estate Agents and Brokers	X	0.7649	0.9217
5313	Activities Related to Real Estate	X	0.7816	0.9396
5321	Automotive Equipment Rental and Leasing	X	0.8320	0.9076
5322	Consumer Goods Rental	X	0.8320	0.9126
5323	General Rental Centers	X	0.7950	0.9101
5331	Lessors of Nonfinancial Intangible Assets (except Copyrighted Works)	X	0.7530	0.9283
5411	Legal Services	X	0.8131	0.9389
5412	Accounting, Tax Preparation, Bookkeeping, and Payroll Services	X	0.8398	0.9503
5413	Architectural, Engineering, and Related Services	X	0.8338	0.9209
5414	Specialized Design Services	X	0.8150	0.9207
5415	Computer Systems Design and Related Services	X	0.8527	0.9263
5416	Management, Scientific, and Technical Consulting Services	X	0.8404	0.9312
5417	Scientific Research and Development Services	X	0.8751	0.9259
5418	Advertising, Public Relations, and Related Services	X	0.8386	0.9299
5419	Other Professional, Scientific, and Technical Services	X	0.8380	0.9299
5511	Management of Companies and Enterprises	X	0.8803	0.9128
5611	Office Administrative Services	X	0.7736	0.9278
5613	Employment Services	X	0.7750	0.9425
5614	Business Support Services	X	0.7802	0.9423
5615	Travel Arrangement and Reservation Services	X	0.8045	0.9303
5616	Investigation and Security Services	X	0.8043	0.9123
5617	Services to Buildings and Dwellings	X	0.7709	1.0000
5619	Other Support Services	X	0.7833	0.9367
5621	Waste Collection	X	0.7853	0.9393
5622	Waste Treatment and Disposal	X	0.7877	0.9393
5629	Remediation and Other Waste Management Services	X	0.7877	0.9191
6111	Elementary and Secondary Schools	X	0.7602	0.9220
6112	Junior Colleges	X	0.7602	0.9283
6113	Colleges, Universities, and Professional Schools	X	0.8108	0.8981
6114	Business Schools and Computer and Management Training	X	0.8448	0.9400
6115	Technical and Trade Schools	X	0.7717	0.9332
6116	Other Schools and Instruction	X	0.7481	0.9292
6117	Educational Support Services	X	0.7670	0.9443
6212	Offices of Dentists	X	0.7640	0.9273
6212	Outpatient Care Centers	X	0.7770	0.9256
6214	Medical and Diagnostic Laboratories	X	0.8320	0.9153
6215	Home Health Care Services	X	0.8320	0.9241
6216	Nursing Care Facilities (Skilled Nursing Facilities)	X	0.7798	0.9290
0231	maising care i acilities (skilled maising facilities)	^	0.7730	0.5474

Table 8 26 of 27

Table 8: Compatibility Index and Desirability Index Scores - All Industries

NAICS4	Description	Existing	DI	CI
6232	Residential Intellectual and Developmental Disability, Mental Health, and Substance Abuse Fac	Χ	0.7825	0.9216
6233	Continuing Care Retirement Communities and Assisted Living Facilities for the Elderly	Χ	0.7782	0.9155
6239	Other Residential Care Facilities	Χ	0.7749	0.9364
6241	Individual and Family Services	Χ	0.7578	0.9420
6242	Community Food and Housing, and Emergency and Other Relief Services	Χ	0.6698	0.9252
6243	Vocational Rehabilitation Services	Χ	0.7361	0.9134
6244	Child Day Care Services	Χ	0.7785	0.9240
7112	Spectator Sports	Χ	0.7585	0.9314
7113	Promoters of Performing Arts, Sports, and Similar Events	Χ	0.7962	0.9235
7114	Agents and Managers for Artists, Athletes, Entertainers, and Other Public Figures	Χ	0.8321	0.9133
7121	Museums, Historical Sites, and Similar Institutions	Χ	0.7610	0.9223
7131	Amusement Parks and Arcades	Χ	0.7202	0.9062
7139	Other Amusement and Recreation Industries	Χ	0.7745	0.9388
7212	RV (Recreational Vehicle) Parks and Recreational Camps	Χ	0.7926	0.9418
7213	Rooming and Boarding Houses, Dormitories, and Workers' Camps	Χ	0.8137	0.9308
7223	Special Food Services	Χ	0.7800	0.9171
7225	Restaurants and Other Eating Places	Χ	0.7624	0.9057
8112	Electronic and Precision Equipment Repair and Maintenance	Χ	0.7672	0.9441
8113	Commercial and Industrial Machinery and Equipment (except Automotive and Electronic) Repa	Χ	0.7929	0.9398
8114	Personal and Household Goods Repair and Maintenance	Χ	0.7728	0.9356
8121	Personal Care Services	Χ	0.7899	0.9273
8122	Death Care Services	Χ	0.7573	0.9308
8123	Drycleaning and Laundry Services	Χ	0.7695	0.9012
8129	Other Personal Services	Χ	0.7694	0.9242
8131	Religious Organizations	Χ	0.7969	0.9806
8132	Grantmaking and Giving Services	Χ	0.8204	0.9524
8133	Social Advocacy Organizations	Χ	0.8227	0.9020
8134	Civic and Social Organizations	Χ	0.7818	0.9811
8139	Business, Professional, Labor, Political, and Similar Organizations	Χ	0.8165	0.9412
9261	Administration of Economic Programs		0.7240	0.9270

Table 8 27 of 27